The Well-being of Nations

MEIK WIKING CEO THE HAPPINESS RESEARCH INSTITUTE

Where is happiness on the political agenda?

- How do we measure happiness?
- Why do the Nordic countries do well in the happiness rankings?

THE UNITED NATIONS: THE HAPPINESS RESOLUTION

"The pursuit of happiness lies at the core of human endeavors." Ban Ki Moon, Secretary-general, UN



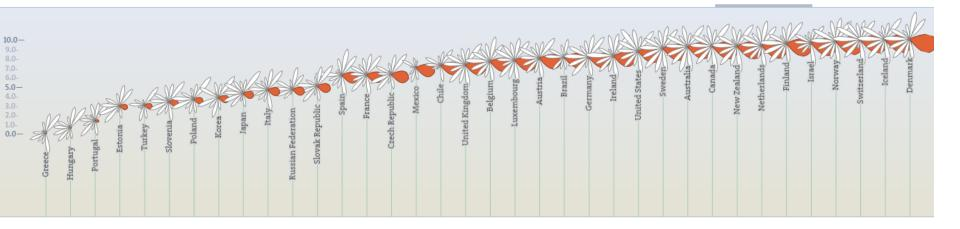
BHUTAN: GROSS NATIONAL HAPPINESS

AT A THE ALL

"We will start measuring our progress as a country, not just by how our economy is growing, but by how our lives are improving. Not just by our standard of living, but by our quality of life." David Cameron, Prime Minister, UK

"The main job for the government is to create happiness." Ohood Al Roumi, Minister of Happiness, United Arab Emirates

OECD: BETTER LIFE INDEX

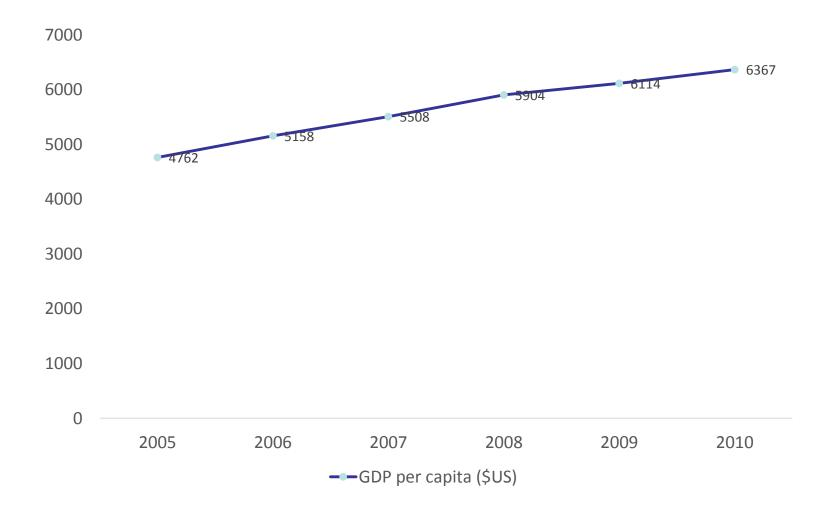


O Life Satisfaction

Improving the quality of our lives should be the ultimate target of public policies"

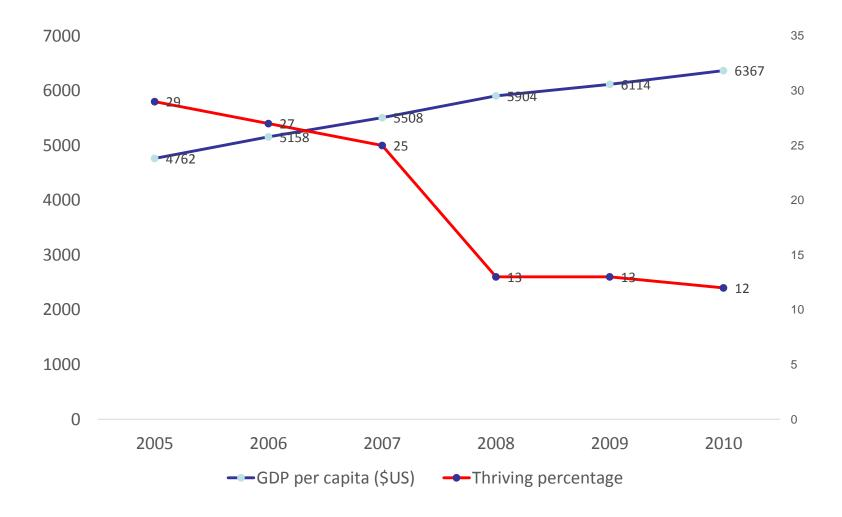
Ángel Gurría, Secretary-general, OECD

EGYPT BEFORE THE ARAB SPRING



Source: OECD Guidelines on Measuring Subjective Well-being, 2013

EGYPT BEFORE THE ARAB SPRING



Source: OECD Guidelines on Measuring Subjective Well-being, 2013

- Where is happiness on the political agenda?
- How do we measure happiness?
- Why do the Nordic countries do well in the happiness rankings?

"Measure what is measurable, and make measurable what is not so." Galileo Galilei



KEY CHALLENGES

- 1. HAPPINESS IS MULTIDIMENSIONAL
- 2. HAPPINESS IS SUBJECTIVE
- 3. CAUSE AND EFFECT

1. HAPPINESS IS MULTIDIMENSIONAL

THE GOOD LIFE - HOW CAN WE DEFINE IT?

Quality of life


"The general well-being of a person or society, defined in terms of health and happiness, rather than wealth"

Happiness

"The experience of joy, contentment, or positive well-being, combined with a sense that one's life is good, meaningful, and worthwhile."

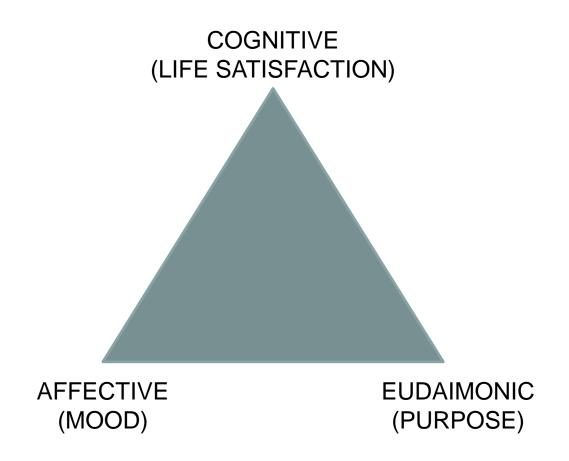
Subjective Well-being

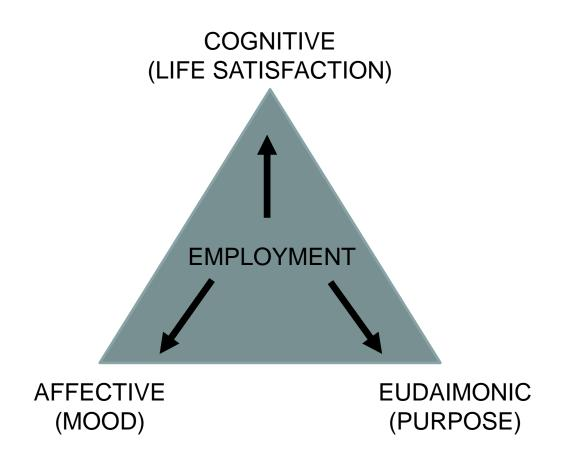
"Good mental states, including all of the various evaluations, positive and negative that people make of their lives and the affective reactions of people to their experiences."

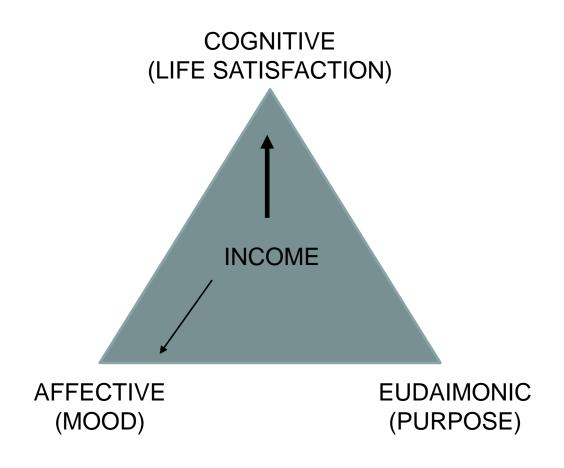




- How is the economy?
 GDP per capita
 - Growth
 - Inflation
 - Unemployment
- How is the weather?
 - Temperature
 - Humidity
 - Wind
- How is your happiness?







WHAT DO HAPPY PEOPLE HAVE IN COMMON?



WHAT DO HEALTHY PEOPLE HAVE IN COMMON?



2. HAPPINESS IS SUBJECTIVE

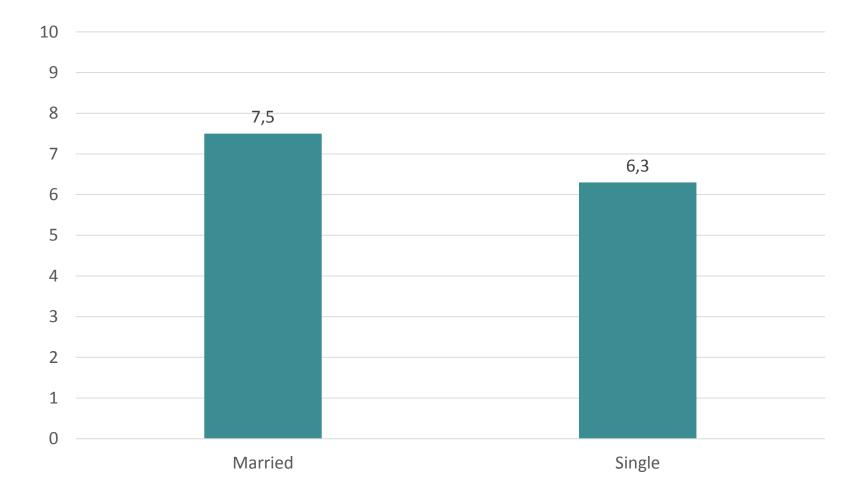
- WONDERFUL!
- IT HAS NOT STOPPED US BEFORE

"The most fundamental indicator of your happiness is how happy YOU feel, not whether others see you smiling, your family thinks you are happy, or you have all the presumed material advantages of a good life."

UN, World Happiness Report

DEPRESSION IS SUBJECTIVE HAPPINESS IS SUBJECTIVE

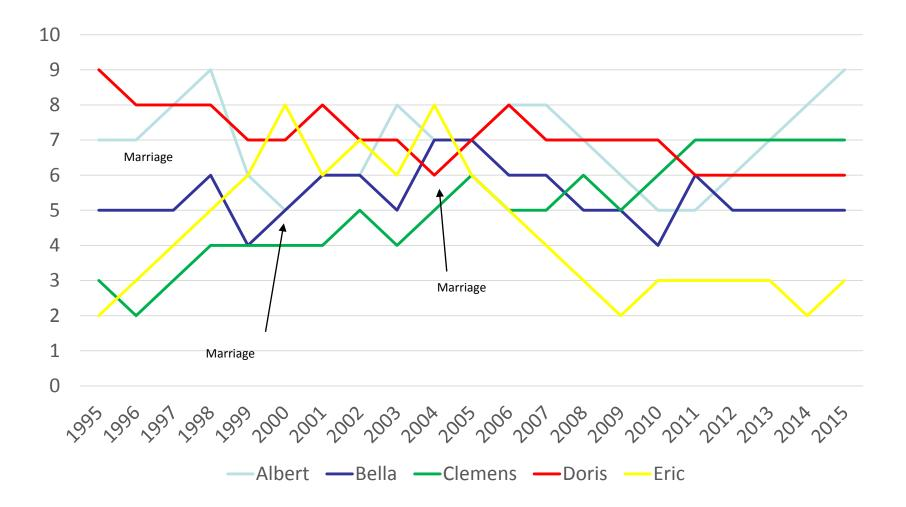
3. WHAT IS CAUSE AND WHAT IS EFFECT



3. WHAT IS CAUSE AND WHAT IS EFFECT

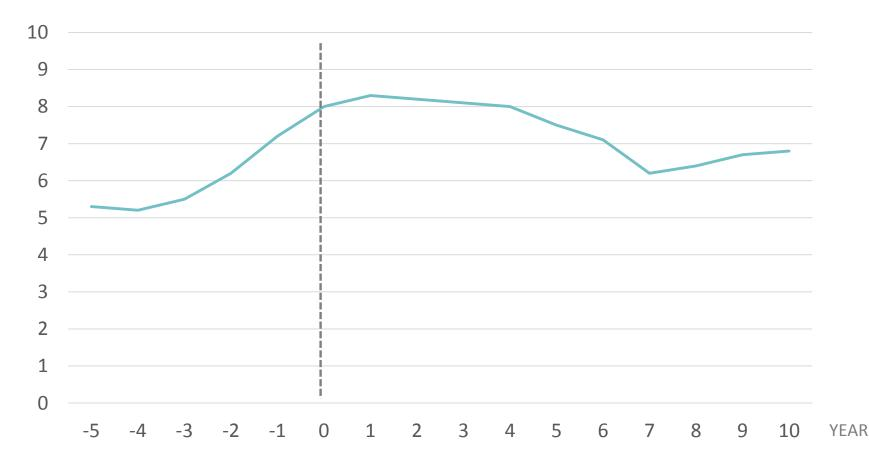
DO WE GET HAPPIER FROM MARRIAGE OR DO HAPPY PEOPLE GET MARRIED?

PANEL STUDY



THE EFFECT OF INTERVENTION X

HAPPINESS



- Where is happiness on the political agenda?
- How do we measure happiness?
- Why do the Nordic countries do well in the happiness rankings?

WORLD HAPPINESS REPORT 2012	WORLD HAPPINESS REPORT 2013	WORLD HAPPINESS REPORT 2015	WORLD HAPPINESS REPORT 2016
1. DENMARK	1. DENMARK	1. SWITZERLAND	1. DENMARK
2. FINLAND	2. NORWAY	2. ICELAND	2. SWITZERLAND
3. NORWAY	3. SWITZERLAND	3. DENMARK	3. ICELAND
4. NETHERLANDS	4. NETHERLANDS	4. NORWAY	4. NORWAY
5. CANADA	5. SWEDEN	5. CANADA	5. FINLAND
6. SWITZERLAND	6. CANADA	6. FINLAND	6. CANADA
7. SWEDEN	7. FINLAND	7. NETHERLANDS	7. NETHERLANDS
8. NEW ZEALAND	8. AUSTRIA	8. SWEDEN	8. NEW ZEALAND
9. AUSTRALIA	9. ICELAND	9. NEW ZEALAND	9. AUSTRALIA
10. IRELAND	10. AUSTRALIA	10. AUSTRALIA	10. SWEDEN

nord

THE HAPPINESS RESEARCH INSTITUTE

WORLD HAPPINESS REPORT 2016

1. DENMARK	(7.526) 60. LITHUANIA	(5.813)
2. SWITZERLAND	(7.509) 68. LATVIA	(5.560)
3. ICELAND	(7.501) 72. ESTONIA	(5.517)
4. NORWAY	(7.498)	
5. FINLAND	(7.413)	
6. CANADA	(7.404)	
7. NETHERLANDS	(7.339)	
8. NEW ZEALAND	(7.334)	
9. AUSTRALIA	(7.313)	
10. SWEDEN	(7.291)	

WORLD HAPPINESS REPORT 2016

153. Benin	(3.484)
154. Afghanistan	(3.360)
155. Togo	(3.303)
156. Syria	(3.069)
157. Burundi	(2.905)

1: SOCIAL SECURITY

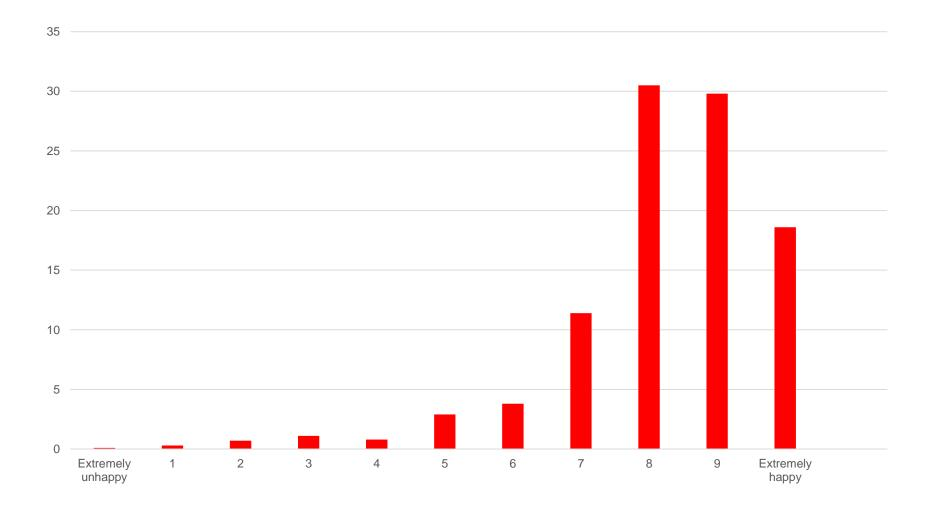
If you get sick Universal and free health care.

When you grow old Services provided to maintain daily life.

If you lose your job Generous unemployment benefits.



How happy are you all in all?



2: PERSONAL FREEDOM

Free university education Gender equality Marriage equality



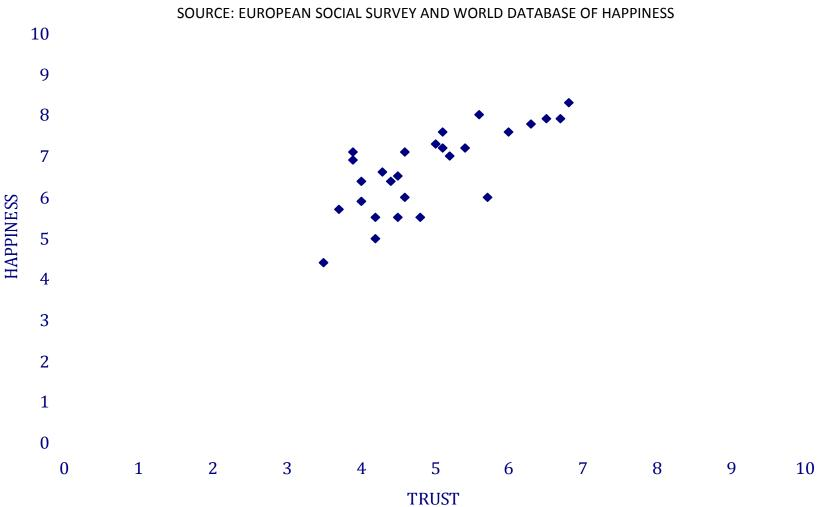
"No people can be truly happy if they do not feel that they are choosing the course of their own life." World Happiness Report 2012

What is the common denominator in these pictures?



TRUST AND HAPPINESS

3: TRUST



4: DEMOCRACY AND GOOD GOVERNANCE

High level of trust in institutions Low level of corruption

Broad public support for high taxation

CORRUPTION PERCEPTIONS INDEX 2015

RANK	COUNTRY	
1	Denmark	
2	Finland	
3	Sweden	
4	New Zealand	
5	Netherlands	
5	Norway	
7	Switzerland	
8	Singapore	
9	Canada	
10	Germany	

5: WORK-LIFE BALANCE

Five weeks paid holiday

52 weeks of parental leave out of which the parents can receive up to 32 weeks of monetary support from the state

The right to take time off on their children's first day of illness

Three out of four Danish children at the age of three or below are under childcare

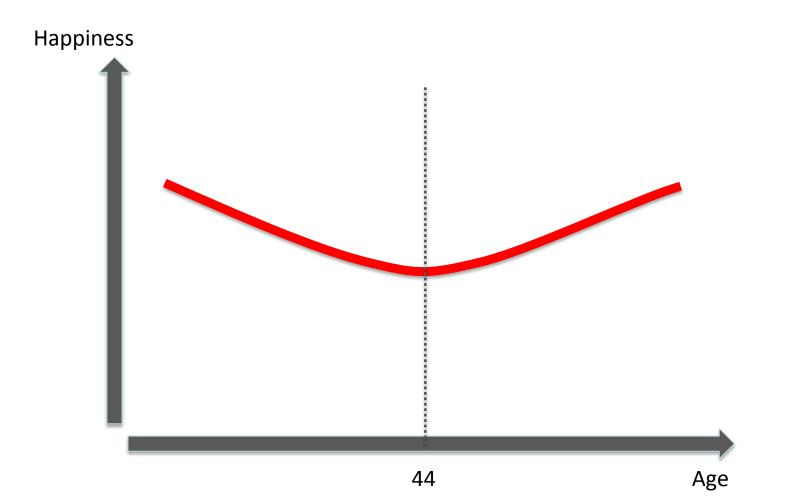
WORK-LIFE BALANCE

RANK	COUNTRY
1	Netherlands
2	Denmark
3	France
4	Spain
5	Belgium
5	Norway
7	Sweden
8	Germany
9	Russian Federation
10	Ireland
Source:	OECD Better Life Index 2016

Companies support autonomy and flexibility:

- 25 per cent of Danes are empowered to decide on their working hours
- 17 per cent of them are actively carrying out a proportion of their work at home.

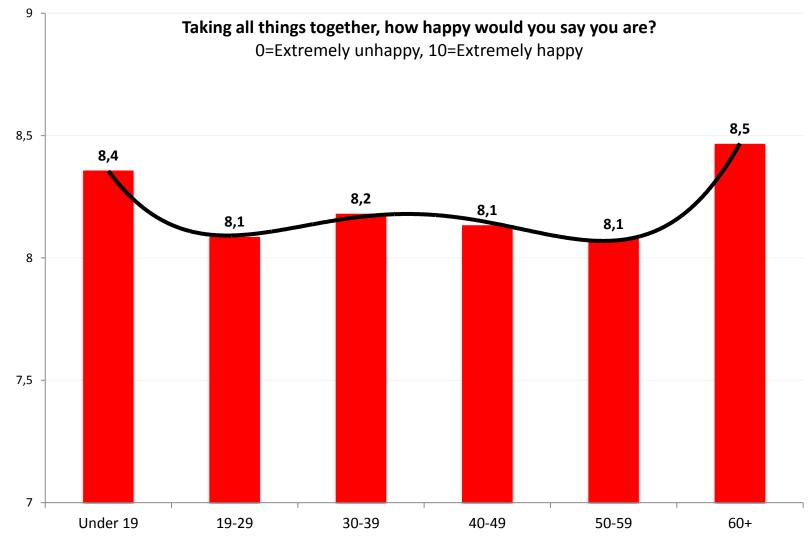
AGE AND HAPPINESS



Source: Blanchflower & Oswald: Is wellbeing U-shape over the life cycle, 2008

AGE AND HAPPINESS

DENMARK



Source: European Social Survey 2014

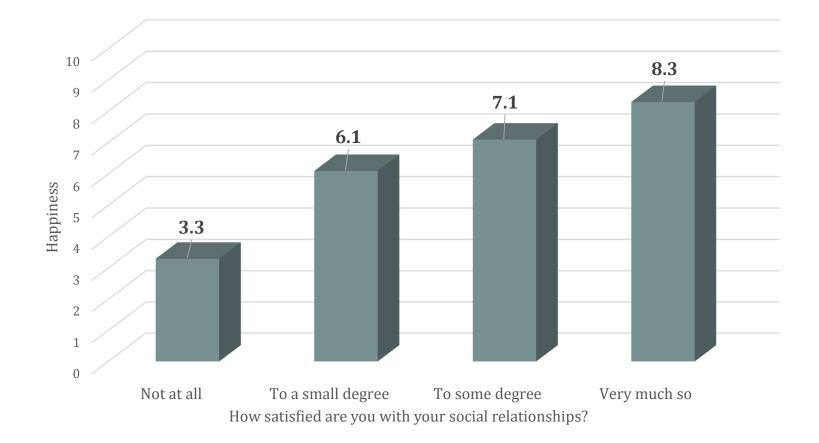
6: WORK

94% of Danes are satisfied with working conditions7 out of 10 Danes would continue to enjoy their current work even if they became economically independent

EU SATISFACTION WITH WORKING CONDITIONS

DENMARK 94% AUSTRIA 90% BELGIUM 90% FINLAND 89% EU AVERAGE 77% CROATIA 60% ROMANIA 60% SPAIN 53% GREECE 38% "People are redefining the workplace. previously we thought work was hell and leisure was great. That is just silly. Work can – and should be – a source of happiness, if workplaces are designed right." John Helliwell, co-editor of the World Happiness Report

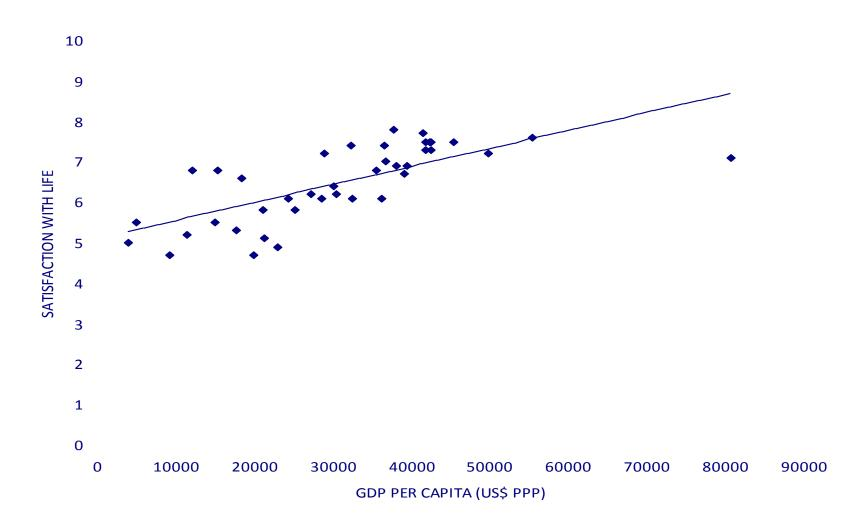
7: CIVIL SOCIETY High level of social capital High level of volunteer work Abundance of associations





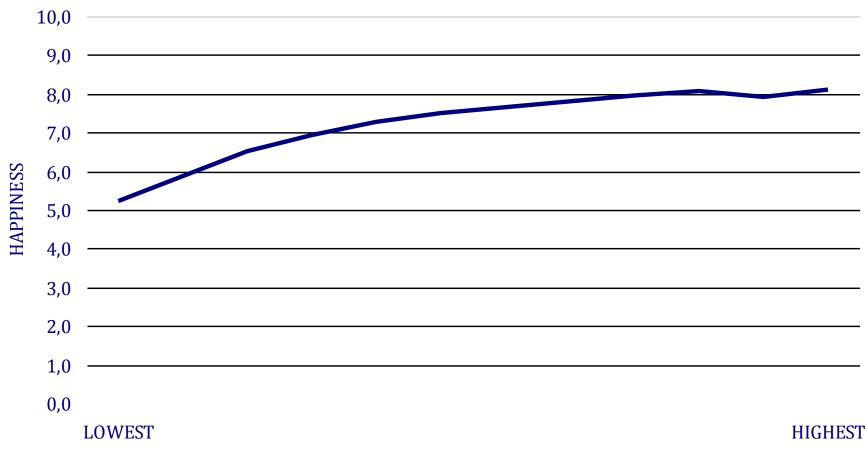
WEALTH AND HAPPINESS

SOURCE: OCED OG CIA WORLD FACTBOOK



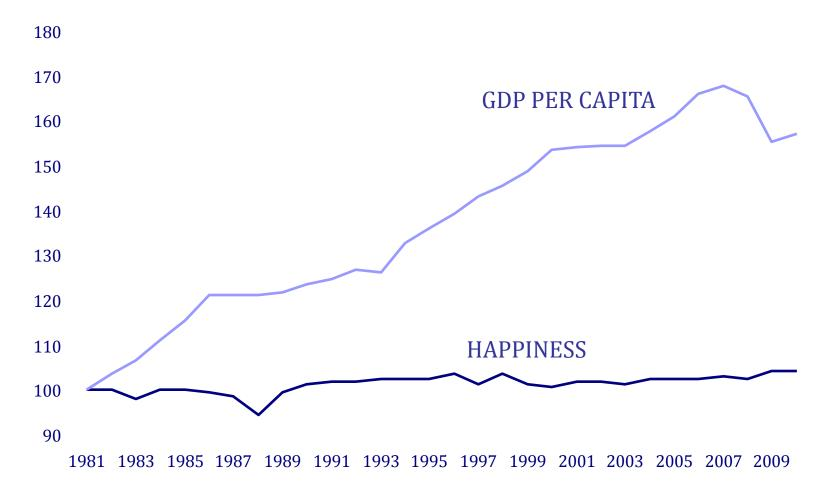
INCOME AND HAPPINESS

SOURCE: EUROPEAN SOCIAL SURVEY 2006



GDP PER CAPITA DENMARK (INDEX 1981)

SOURCE: WORLD HAPPINESS DATABASE AND WORLD BANK



RICHER COUNTRIES ARE HAPPIER RICHER PEOPLE ARE HAPPIER

THEN WHY DON T WE GET HAPPIER WHEN WE GET RICHER AS A COUNTRY?

Distribution Adaptation Relativism

THE HAPPINESS RESEARCH INSTITUTE

WOULD YOU RATHER?

- A) MAKE 50,000 PER YEAR IN A COUNTRY WHERE EVERYBODY ELSE MAKE 25,000
- B) MAKE 100,000 PER YEAR IN A COUNTRY WHERE EVERYBODY ELSE MAKE 200,000

INCREASED WEALTH



Seoul 1960

Seoul 2016

INCREASED WEALTH



Seoul 1960

Seoul 2016

BUT DECOUPLED WEALTH AND WELLBEING

"The most successful countries will be the ones which most efficiently convert wealth into well-being. In turn, they will convert well-being into wealth." Meik Wiking, CEO, The Happiness Research Institute

TIME FOR QUESTIONS

STAY IN TOUCH

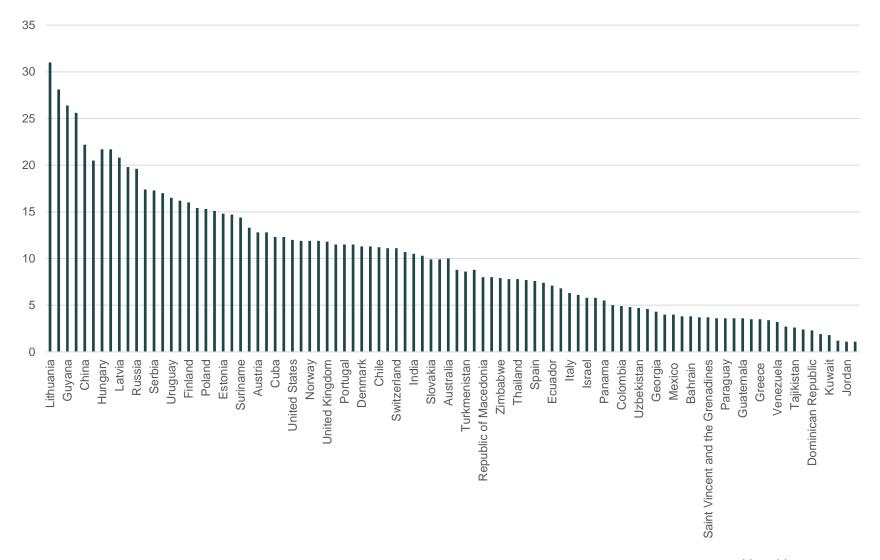


The Happiness Research Institute

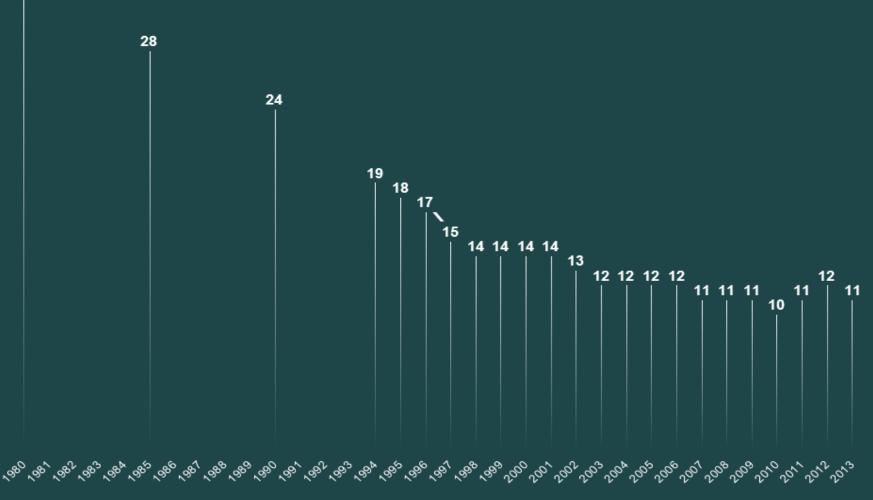
@MeikWiking

info@happinessresearchinstitute.com

SUICIDE RATE (PER 100.000)

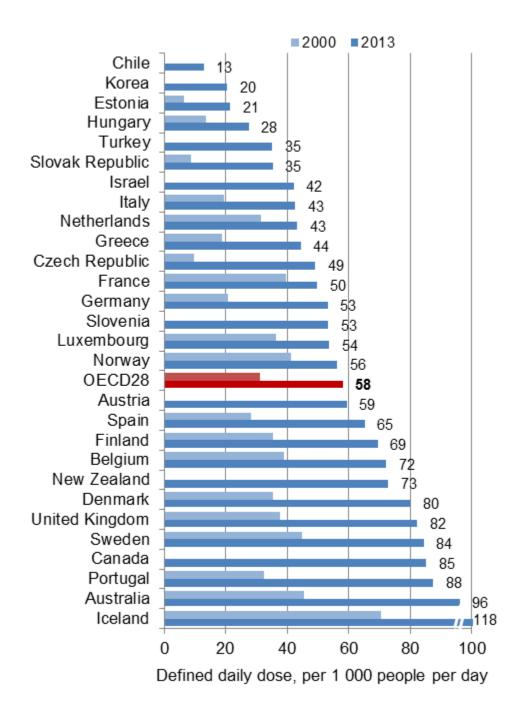


SUICIDE RATE DENMARK



- - - -

32



ANTI-DEPRESSANTS CONSUMPTION